
# MY VOICE, MY SCHOOL Parent/Guardian Survey 2019 Report

#### **HOW TO READ THIS REPORT**



# **RESPONSE RATE**

## My School's Response Rate

- > 75%
- Results not reported for schools with a response rate less than 25%.
- · Response rate estimated by dividing the school's April 2019 enrollment by total number of children parents report having at the school.

# SCHOOL RECOMMENDATION

How likely are parents to recommend this school, on a scale of 1 to 10?

My School's Average Score

8.7

## **SCHOOL COMMUNITY**

My School's Score	58	NEUTRAL
my comocn a coord		

How much do you agree with the following statements about your child's school?



The support staff (custodians, clerks, cafeteria staff, security) seem to care about the students The school invites me to meetings and special school events

I know what the important issues are in the school

I have opportunities to participate in making decisions that affect the whole school community

# 

# PARENT-TEACHER PARTNERSHIP

COMPLETELY

My School's Score	25	WEAK

NOT AT ALL

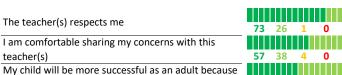
A LITTLE

Network - Charter

How much do you agree with the following statements about your child's

teacher	2	
tcuciici	•	

SCALE:

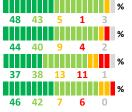


of this teacher(s) The teacher(s) lets me know what they are working

MOSTLY

The teacher(s) contacts me personally to discuss my child (strengths, weaknesses, etc.)

The teacher(s) provides suggestions for how to support my child in school



NO RESPONSE

#### **MEASURE SCORES**

 Scores are calculated by aggregating the response items in that measure, giving more weight to those reponse items that are harder to agree with.

• Because schools are compared to other schools in the district, performance may be labeled "weak" despite having a majority of positive responses to individual items.

#### SCORE SCALE

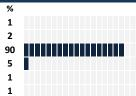
80-100 VERY STRONG STRONG

NEUTRAL 20-39 WEAK

0-19 VERY WEAK

## **SURVEYED PARENT RACE**





## SCHOOL SAFETY

How much do you agree with the following statements about your child's school ?

School:			
SCALE: COMPLETELY MOSTLY A LITTLE	NOT AT ALL	NO RES	PONSE
My child is safe going to and from school	60 37	3 0	0 %
My child is safe at school	60 37	2 0	2 %
My child feels like they are part of a community at			
this school	53 43	2 1	2 %
My child's social and emotional needs are met at			
this school	49 44	5 <b>1</b>	1 %
Bullying is NOT a problem at this school	45 43		1 0

## **QUALITY OF FACILITIES**

My School's Score	65	STRONG
-------------------	----	--------

How would you rate the quality of the following facilities at your school?



## **ADDITIONAL ITEMS**

How much do you agree with the following statements?									
SCALE:	COMPLETELY	MOSTLY	A LITTLE	NOT AT	ALL	N	O RESP	ONSE	
The s	chool's policies a	nd programs	reflect the						
diversity of the families in the community			42	50	5	1	2	%	
Students and parents are treated fairly regardless									
of so	cial or cultural ba	ckground		60	36	1	1	2	%
There	e are many differ	ent ways I car	n be involved					Ш	
with	the school			52	40	6	1	2	%



School ID - 400017